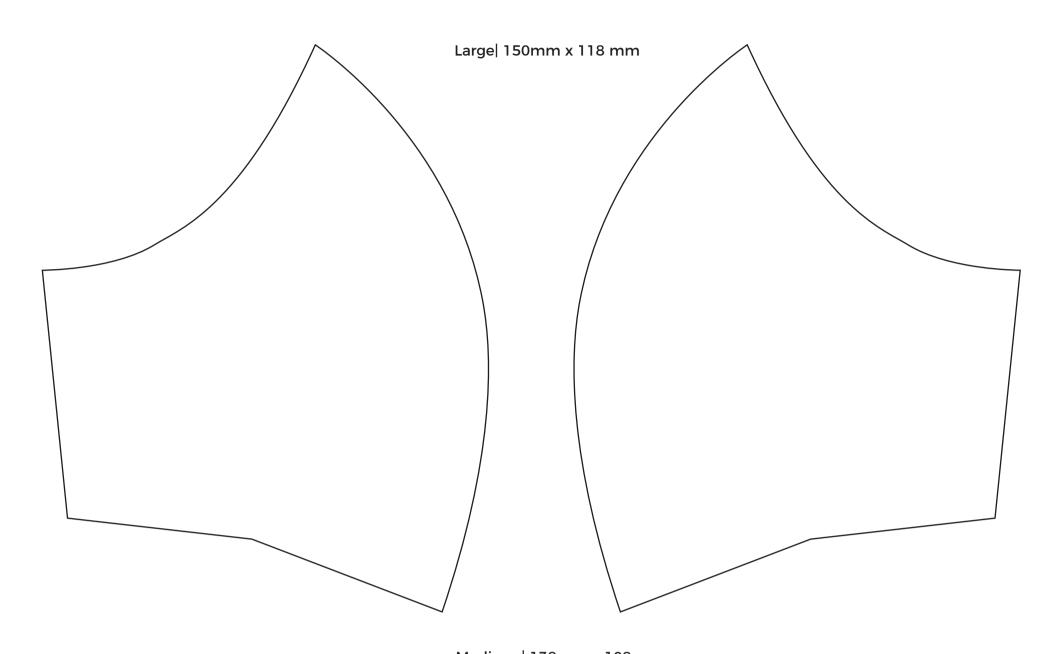


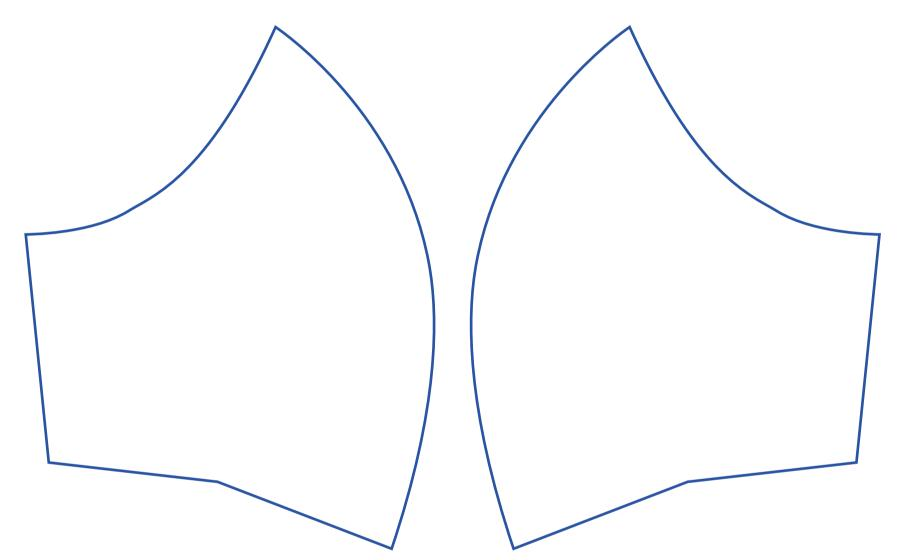
FACE MASKS MULTIPLE SIZES

Instructions:


- 1. Template is 1:1 scale do not rescale
- 2. Supply artwork within shape in the size you require (colour/graphic can run over shape ensure important elements remain within shape)
- 3. If using 1-3 colours provide the PMS colour to best match the fabric print colour. Set all colours to CMYK.
- 4. Use high resolution images and vector graphics for best result
- 5. Outline all fonts
- 6. Supply as print ready PDF.
- 7. Upload at checkout or email quotes@rogueprintandmail.com.au



Medium | 138mm x 108 mm



Small | 124mm x 100 mm



Extra Small | 111mm x 100 mm

